



The **FUZE PROFILE™** is an automated LED framing fixture designed for theater, television and a wide array of other precision lighting applications. The 92 CRI engine utilizes a 5-color homogenized LED array consisting of Red, Green, Blue, Mint, and Amber sources. The carefully tuned LEDs ensure accurate color reproduction while delivering a powerful output of over 10,000 lumens. Virtual color temperature, Magenta / Green adjustment plus CMY emulation provide the designer with immediate access to the impressive LED color array.

The FUZE PROFILE is designed for any application where fully automated ellipsoidal fixture with outstanding and impactful color range and quality is required. A rotating gobo wheel, fixed gobo wheel, animation wheel, frost, prism and iris round out its comprehensive feature set in a compact, quiet and lightweight fixture.

# **FEATURES**

Extended color RGBMA LED Engine, 92 CRI Rotating and Fixed Gobos plus Animation Wheel Full Blackout Framing System Iris, Prism, and Frost Wide Zoom Range from 7° to 42°



Shown with included Snoot

### **SPECIFICATIONS**

#### SOURCE

305W 6,500K RGBMA LED Engine 30,000 Hour Average LED Life\*

\*Test lab conditions. May vary depending on several factors including but not limited to: Environmental Conditions, Power/Voltage, Usage Patterns (On-Off Cycling), Control, and

#### PHOTOMETRIC DATA

10,100 Total Lumen Output **CRI 92** 

Zoom Range 7° - 42° Beam Angle 7.5° - 39.9° Field Angle 8.6° - 44.2°

#### **EFFECTS**

Motorized Zoom 4 Rotating Full Blackout Framing Blades, +/- 60 Index Variable Frost Filter 4 Facet Prism Motorized Iris Variable 16-bit Dimming Curve Modes High Speed Electronic Shutter and Strobe

#### **COLOR**

**RGBMA Color Array CMY Emulation** Virtual Color Correction Green/Magenta Shift Virtual Gel Swatch Book

1x 6 Rotating / Indexing Interchangeable Glass Gobos 1x 7 Fixed Glass Gobo **Animation Wheel** 

## **CONTROL / CONNECTIONS**

4 DMX Channel Modes (RGBMA 38 / 59) (CMY 36 / 55) 16-bit Pan, Tilt, and Dimming Control DMX Adjustable LED Frequency DMX, RDM Protocol Support 4 Button Touch Control Panel Full Color 180° Reversible LCD Menu Display 16 Bit Resolution Adjustable Movement 5pin DMX In/Out IP65 Locking Power Cable In/Out With Wired Digital Communication Network

# SIZE / WEIGHT

Length: 16.0" (407mm) Width: 10.1" (256mm)

Vertical Height: 27.4" (698mm)

Weight: 55.1 lbs. (25kg)

# **ELECTRICAL / THERMAL**

AC 100-240V - 50/60Hz 540W Max Power Consumption 14°F to 113°F (-10°C to 45°C) BTU/hr (+/- 10%) 1841

### **APPROVALS / RATINGS**

CE | cETLus | IP30




## ORDERING INFORMATION

FU7495 FUZE PROFILE

# **GOBOS | ANIMATION**

#### INTERCHANGEABLE-ROTATING GLASS GOBO WHEEL 1




#### STATIC-FIXED GLASS GOBO WHEEL 2



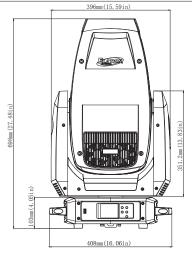
# **ANIMATION WHEEL**

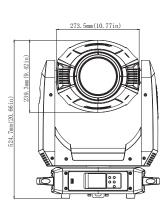


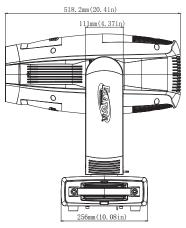
# **4-BLADE SHUTTER MODULE**



# **DIMENSIONAL DRAWINGS**







Specifications subject to change without notice ©Elation Professional 10/30/20

